

SPECIAL OLYMPICS BRITISH COLUMBIA



WEEKLY TRAINING PLAN

Name:							

Weekly Training Plan

As a member of Team BC 2020 you are required to train a *minimum of 3 times per week*. During the summer months we have provided you with <u>SPORT HOMEWORK</u> training & a list of summer activity ideas that you must be doing. If your SOBC Local has a <u>Fit Family & Friends</u> summer program you should ABSOLUTELY be participating in that (ask your training coach or Local Coordinator). Some SOBC Locals will continue to run <u>CLUB FIT</u> through the summer as well; if yours is still going on then you should also be going to that. You will find the suggested activities & Sport Homework at the back of this booklet.

Once September comes and programs start up again that you should be participating in your local sport programs or training sessions which <u>MUST</u> include the following:

- Attend an accredited Special Olympics BC program for my sport
- Attend a Club Fit program in my community
- · Attend one other session agreed upon with my training coach

You are required to show evidence of your participation at training sessions you attend. These reports are to be handed in to your training coach on a monthly basis during the summer and on a weekly basis during your sport season. If you are unable to attend the sport specific training sessions as agreed upon you are expected to call/text your coach to make them aware of your absence and let them know how you plan to make up the missed session. Consideration will be given for personal illness or medical emergencies.

The back of this guide also contains some helpful tips on how to maintain proper hydration while training and at competition. In addition, there are many suggested breakfast, lunch and dinner options to help you achieve optimal health during your sport season.

JUNE – AUGUST 2019

l,	(commit to attendin	g the following sport
(name of athlete)			
sessions on a weekly basis throughout the	he summer:		
#1: Sport Homework (or alternative):		on	
	(name of program)	(day of week)
#2: Fit Family and Friends (or alternative	<mark>e):</mark>	on	
	(name of program)	(day of week)
#3: Summer Training Activity (or alterna	ativo):		
#3. Summer Training Activity (of alterna	itive)		
(Signature)			(Date)

June 30 – July 6, 2019

	Name of Session	Initials
Session #1:		
Session #2:		
Session #3:		
Training Coacl	h Signature:	
Week of: July	7 – July 13, 2019	
	Name of Session	Initials
Session #1:		
Session #2:		
Session #3:		
Training Coacl	h Signature:	

Week of: July 14 – July 20, 2019

Training Coach Signature:

	Name of Session	Initials
Session #1:		
Session #2:		
Session #3:		
Training Coa	ach Signature:	
	GREAT JOB SO FAR – KEEP UP THE STRONG EFFO	ORT!
Week of: Ju	ly 21 – July 27, 2019	
	Name of Session	Initials
Session #1:		
Session #2:		
Session #3:		

Week of: July 28 – August 3, 2019

	Name of Session	Initials
Session #1:		
Session #2:		
Session #3:		
Training Coa	ach Signature:	
Week of: Au	ugust 4 – August 10, 2019	
	Name of Session	Initials
Session #1:		
Session #2:		
Session #3:		

Training Coach Signature:

YOUR HARD WORK WILL PAY OFF!

August 11 – August 17, 2019

	Name of Session	Initials
Session #1:		
Session #2:		
Session #3:		
Training Coach Signa	ture:	
Week of: August 18	– August 24, 2019	
	Name of Session	Initials
Session #1:		
Session #2:		
Session #3:		
Training Coach Signa	ture:	

Week of: August 25 – August 31, 2019

	Name of Session	Initials
Session #1:		
Session #2:		
Session #3:		
Training Coad	ch Signature:	

Training Coach Signature:

SUMMER IS ALMOST OVER BUT THE <u>FUN</u> IS ABOUT TO BEGIN!

SEPTEMBER 2019 – FEBRUARY 2020

l,		commit to attend	ing the following sport
(name of athlete)			
sessions on a weekly basis throughout	the sport season:		
#1: Sport Specific:		on	
	(name of program)	(day of week)
uo and c . D . / J)			
#2: 2 nd Sport Program (or alternative):	(name of progran		(day of week)
	(name or program	')	(day of week)
#3: Club Fit (or alternative):			
(Circoshum)			(D-+-)
(Signature)			(Date)

Week of: September 1 – September 7, 2019

	Name of Session	Initials
Session #1:		
Session #2:		
Session #3:		
Fraining Coach Signat	ure:	
Week of: September	8 – September 14, 2019	
Week of: September	8 – September 14, 2019 Name of Session	Initials
		Initials
Session #1:		Initials
Week of: September Session #1: Session #2: Session #3:		Initials

Week of: September 15 – September 21, 2019

	Name of Session	Initials
Session #1:		
Session #2:		
Session #3:		
Training Coac	h Signature:	
	KEEP UP THE GREAT WORK!	
Week of: Sep	otember 22 – September 28, 2019	
	Name of Session	Initials
Session #1:		
Session #2:		
Session #3:		
Training Coac	h Signature:	

Week of: September 29 – October 5, 2019

	Name of Session	Initials
Session #1:		
Session #2:		
Session #3:		
Training Coach Signat	·ure·	
Training South Signar		
Week of: October 6		
		Initials
	– October 12, 2019	Initials
Week of: October 6	– October 12, 2019	Initials
Week of: October 6 Session #1:	– October 12, 2019	Initials

Training Coach Signature:

HAPPY THANKSGIVING!

October 13 – October 19, 2019

	Name of Session	Initials
Session #1: 		
Session #2:		
Session #3:		
T		
Training Coach Signa	ture:	
iraining Coach Signa	ture:	
	ture: 0 – October 26, 2019	
		Initials
	0 – October 26, 2019	Initials
Week of: October 2	0 – October 26, 2019	Initials

Week of: October 27 – November 2, 2019

	Name of Session	Initials
Session #1:		
Session #2:		
Session #3:		
Training Coach Signat	ure:	
DON'T GI	VE UP – YOU'RE MORE THAN HALF	WAY THERE!
November 3 – Novem	iber 9, 2019	
	Name of Session	Initials
Session #1:		
Session #2:		
Session #3:		
		

Week of: November 10 – November 16, 2019

	Name of Session	Initials
Session #1:		
Session #2:		
Session #3:		
Training Coach Signa		
Week of: Novembe	r 17 – November 23, 2019	
Week of: Novembe	r 17 – November 23, 2019 Name of Session	Initials
Session #1:		
Session #1:	Name of Session	
Session #1:	Name of Session	

Training Coach Signature:

ONLY 93 DAYS LEFT UNTIL GAMES!

November 24 – November 30, 2019

	Name of Session	Initials
Session #1:		
Session #2:		
Session #3:		
Training Coach Signat	ure:	
Week of: December	1 – December 7, 2019	
Week of: December	1 – December 7, 2019 Name of Session	Initials
		Initials
		Initials
Session #1:		Initials

Week of: December 8 – December 14, 2019

	Name of Session	Initials
Session #1:		
Session #2:		
Session #3:		
Training Coad	ch Signature:	

KEEP UP THE GREAT EFFORT OVER THE CHRISTMAS BREAK!

December 15 – December 21, 2019

	Name of Session	Initials
Session #1:		
Session #2:		
Session #3:		
Training Coach Signat	ture:	
Week of: December	22 – December 28, 2019	
Week of: December	22 – December 28, 2019 Name of Session	Initials
Week of: December Session #1:		Initials
		Initials

Week of: December 29 – January 4, 2020

	Name of Session	Initials
Session #1:		
Session #2:		
Session #3:		
Training Coach Signat	ure:	
	HAPPY NEW YEAR !!!	
January 5 – January 1	1, 2020	
	Name of Session	Initials
Session #1:		
Session #2:		
Session #3:		
Training Coach Signat	ure:	

Week of: January 12 – January 18, 2020

	Name of Session	Initials
Session #1:		
Session #2:		
Session #3:		
Training Coach Sign	ature:	
	ature: 19 – January 25, 2020	
		Initials
Week of: January :	19 – January 25, 2020	Initials
Week of: January : Session #1: Session #2:	19 – January 25, 2020	Initials

Training Coach Signature:

YOU'RE ALMOST THERE - ONLY 4 MORE WEEKS TO GO!

January 26 – February 1, 2020

	Name of Session	Initials
Session #1:		
Session #2:		
Session #3:		
Fraining Coach Signa	ture:	
Fraining Coach Signa	ture:	
	ture: 2 – February 8, 2020	
		Initials
	2 – February 8, 2020	Initials
Week of: February 2	2 – February 8, 2020	Initials

Week of: February 9 – February 15, 2020

	Name of Session	Initials
Session #1:		
Session #2:		
Session #3:		
Training Coa	ch Signature:	
February 16	– February 22, 2020	
	Name of Session	Initials
Session #1:		
Session #2:		
Session #3:		

Training Coach Signature:

YOU'RE A ROCK STAR – GREAT WORK ALL YEAR

ALTERNATIVE ACTIVITIES

Indoor or Outdoor Activities				
Running	30 minutes	Try it at the beach or on sand		
Swimming	45 minutes	In the pool, at the lake on in the ocean		
Rock Climbing	60 minutes	Bouldering, indoor top lead, or outdoor		
Circuit Training	45 minutes	Aim for more repetitions or times through		
Plank or Squat Challenges	30 minutes	Keep track of your progress and push yourself		
Agility Ladders	30 minutes	Fancy footwork or basic skills		
Tennis	60 minutes	Hit over the net or against the wall		
Outdoor Activities				
Fit Family and Friends	60 minutes	Find a program in your community		
Power Walking	60 minutes	Listen to a podcast from an athlete you like		
Hiking	60 minutes	Find a beautiful view		
Roller Blading	60 minutes	Go for long distance or practice footwork		
Biking/Cycling	45 minutes	Concur a huge hill – you've got this!		
Paddling	60 minutes	Kayaking or canoeing into the current		
Cla	sses OR Video Lead Ad	tivities On YouTube		
Boot Camp	45 minutes	Total Body Workout – Burn Bootcamp		
High Intensity Interval Training	45 minutes	Group HITT		
Zumba	60 minutes	Popsugar Fitness		
Kickboxing	60 minutes	Popsugar Fitness		
Jazzercise	60 minutes	Richard Simmons, Jane Fonda, Judi Sheppard Missett		
Spinning	60 minutes	Studio SWEAT OnDemand		
Yoga	60 minutes	Yoga With Adriene		
Pilates	60 minutes	Popsugar Fitness		
Team Activities				
Badminton	60 minutes	Find a friend to keep the rally going		
Basketball	60 minutes	Practice speed drills		
Soccer	60 minutes	Work on shooting and footwork		
Pickle ball	60 minutes	Try something new – bring a friend		

HYDRATION

Before	During	After
350mL 4 hours before sport (pop can size)	100mL ~ every 15 minutes (1/2 a cup)	1.5L over 4-6 hours
100mL 2 hours before sport (1/2 a cup)		Small salty snack (ex: ½ cup of gold fish)

Remember to drink plenty of water before, during and after training or competition. Drink a pop can size glass of water approximately 4 hours before competition. If you do not use the bathroom within 2 hours then consume another ½ cup of water to increase your fluid levels.

Try to consume water over sport drinks or juice. If you do not like the taste of plain water then try flavoring it with a few drops of water flavouring, lemon or lime. Avoid drinks that contain a lot of sugar or artificial sweeteners.

If you drink coffee in the morning, consume two cups of water for every cup of coffee you drink.

BREAKFAST













Carbohydrate-rich, low-fat foods

Egg dishes (not fried)

French toast and/or pancakes with little added butter or margarine

Fruit

Lean proteins, like poultry or jerky

Low-fat yogurt

Low-fibre cereal with low-fat milk

Low-fat, low-fibre muffins with jam or jelly

Meal replacement drinks

Mush

Noodles or pasta

Oatmeal

Potato (not fried)

Rice (not fried)

Toast with little added butter or margarine

High-fat, nutrient-poor foods

Bacon

Butter or margarine

Commercial muffins

Cream

Cream or butter sauces

Croissants, danishes and doughnuts

French fries

Fried eggs

Fried rice

Sausage

High-fibre foods

Dried fruits

Whole-grain breads

Whole-wheat cereals

LUNCH & DINNER













Low-fat, nutrient-rich foods

Bannock

Bread

Broth or bone-based soups

Cheese (in moderation)

Fish (broiled, roasted, barbecued or poached)

Fruit or fruit salad

Low-fat cottage cheese

Low-fat yogurt

Lean cold cuts

Meat, such as beef, poultry, venison or wild game (broiled, roasted, barbecued or poached with fat trimmed and skin removed)

Meat alternatives, like beans, peas and lentils

Pasta (plain or with tomato sauce)

Potatoes without butter or margarine (baked, boiled or mashed)

Rice (steamed)

Salads with beans, peeled fresh vegetables and a small amount of dressing

Vegetables (steamed, boiled or baked)

High-fat, nutrient-poor foods

Butter or cream sauces

Buttered, sautéed or creamed

vegetables or soufflés

Chips

Cookies, pies and pastries

Cream soups

Creamy coleslaw

Egg salad made with mayonnaise

Fried fish, meat or poultry

Fried potatoes

Granola bars (some)

Ice cream

Pâté or liverwurst

Potato or macaroni salad

(commercial)

Processed meats

Salad dressing

Sausage

Gas-producing foods

Broccoli


Cabbage

Carbonated drinks

Garlic

Kimchi

Onions



BURN FAT FASTER THAN EVER

Stop wasting your gym time and lose your gut for good

STATION 1

Goblet squat With both hands, grab one end of a dumbbell to hold it vertically in front of your chest, and stand with your feet slightly beyond shoulder width [A]. Keeping your back naturally arched, push your hips back, bend your knees, and lower your body until the tops of your thighs are at least parallel to the floor [B]. Pause, and push yourself up to the starting position. If that's too hard, do a body-weight squat instead.



STATION 2

Mountain climber Assume a pushup position with your arms completely straight. Your body should form a straight line from your head to your ankles [A]. Without allowing your lower-back posture to change, lift your right foot off the floor and slowly move your right knee toward your chest [B]. Return to the starting position, and repeat with your left leg. Alternate back and forth for the duration of the set.



STATION 3

Single-arm dumbbell swing Hold a dumbbell (or a kettlebell) at arm's length in front of your waist. Without rounding your lower back, bend at your hips and knees and swing the dumbbell between your legs [A]. Keeping your arm straight, thrust your hips forward and swing the dumbbell to shoulder level as you rise to a standing position [8]. Swing the weight back and forth. At the 30-second mark, switch arms.



STATION 4

T-pushup
Grab a pair of hex dumbbells and assume a pushup position, your arms straight [A]. Bend your elbows and lower your body until your chest nearly touches the floor [8]. As you push yourself back up, lift your right hand and rotate the right side of your body as you raise the dumbbell straight up over your shoulder until your body forms a T [c].



STATION 5 Split jump

Stand in a staggered stance with your feet 2 to 3 feet apart, your right foot in front of your left. Keeping your torso upright, bend your legs and lower your body into a lunge [A]. Now jump with enough force to propel both feet off the floor [B]. While you're in the air, scissor-kick your legs so you land with your left leg forward. Repeat, alternating your forward leg for the duration of the set.



STATION 6

Dumbbell row Grab a pair of dumbbells, bend at your hips (don't round your lower back), and lower your torso until it's nearly parallel to the floor. Let the dumbbells hang at arm's length [A]. Without moving your torso, row the weights upward by raising your upper arms, bending your elbows and squeezing your shoulder blades together [B]. Pause, lower the dumbbells, and repeat.



STATION 7 Dumbbell side lunge and touch

Hold a pair of dumbbells at arm's length at your sides [A]. Take a big step to your left and lower your body by pushing your hips backward and bending your left knee. As you lower your body, bend forward at your hips and touch the dumbbells to the floor [B]. Repeat for 30 seconds, and then switch to your right leg. If the exercise is too hard, do the move without the dumbbells; just reach for the floor with your hands.



STATION 8

Pushup-position row

Grab a pair of hex dumbbells and assume a pushup position, your arms straight [A]. Keeping your core stiff, row the dumbbell in your right hand to the side of your chest, bending your arm as you pull it upward [B]. Pause, and then quickly lower the dumbbell. Repeat with your left arm.



STATION 9

Dumbbell lunge and rotation

Grab a dumbbell and hold it horizontally by its ends, just under your chin [A]. Step forward with your right foot and lower your body into a lunge. As you lunge, rotate your upper body to the right [B]. Return to the starting position, and repeat with your Alternate left and right until your 60 seconds are up. If the exercise is too hard, perform the movement without the dumbbell.



STATION 10

Dumbbell push press Stand holding a pair of dumbbells just outside your shoulders, with your arms bent and palms facing each other. Stand with your feet shoulder-width apart and knees slightly bent [A]. Dip your knees [B], and then explosively push up with your legs as you press the weights straight over your shoulders [C]. Lower the dumbbells back to the starting position and repeat



Bowling 5 pin

Sport Homework Summer 2019

3 times per week (one to be done in club fit if possible)

Warm up run 20' or cycle 30' Stretching 10' same as normal bowling practice

1. Dumbbell deadlift 20 repetitions rest 1 minute before next exercise



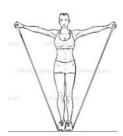
2. Resistance band split squats 20 repetitions on each leg



3. Shoulder front raise and side, using SOBC elastic bands (20 repetitions of each)



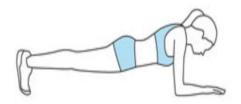




4. Curls – one arm at a time, using SOBC elastic bands (20 repetitions on each arm)



5. Plank 30 seconds



6. Triceps – one arm at a time, using SOBC elastic band (20 on each arm)



7. Side Plank 30 seconds



Warm down

Easy run 15 minutes or easy cycle for 25 minutes